

Customized BUFF® Products

STYLE GUIDE 2021

This Style Guide is meant to help you to easily describe your customer's needs and wishes.

We need to know two basic things:

1.Logo layouts

A- Styles are layout suggestions of where and how to place the logos regardless of the background.

2. Design backgrounds

B- Styles are not background templates but inspirational designs. Your choice will provide us the base from which we will start working.

In case you would like a solid background, please note we do not dye but print over white fabric. To ensure a good quality result, we will come up with a very discreet texture simulating the solid color.

You can also combine both choices with some additional indications that help us understand why this style has been chosen: the more detailed information, the easier to achieve a quick and satisfying result.

EXAMPLE

BRIEFING:

"I'd like something as the style B-21 and an A-01 logo layout.

COMMENTS:

We need two options: one in pink and another in blue. My customer is a sport shop focused on running: they're looking for a very young style with these sort of stripes.


RESULT










LOGO LAYOUTS












A-01 A-02 A-03 A-04 A-05











A-06 A-07 A-08 A-09 A-10

DESIGN BACKGROUNDS













B-01 B-02 B-03 B-04 B-05











B-06 B-07 B-08 B-09 B-10











B-11 B-12 B-13 B-14 B-15












B-16 B-17 B-18 B-19 B-20





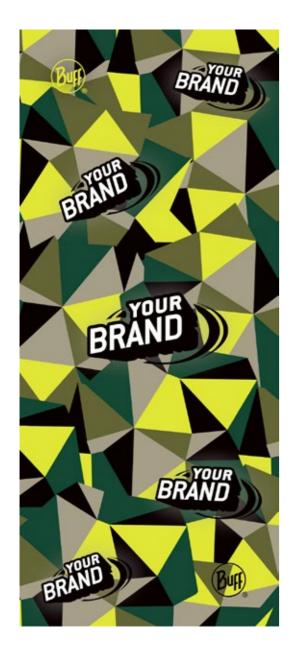







B-21 B-22 B-23 B-24 B-25








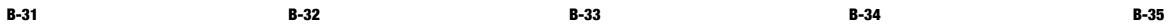







B-26 B-27 B-28 B-29 B-30

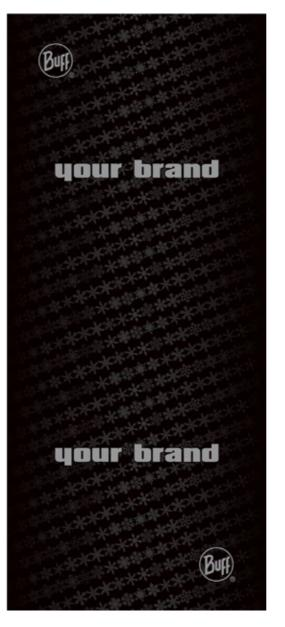
















B-36 B-37 B-38 B-39 B-40